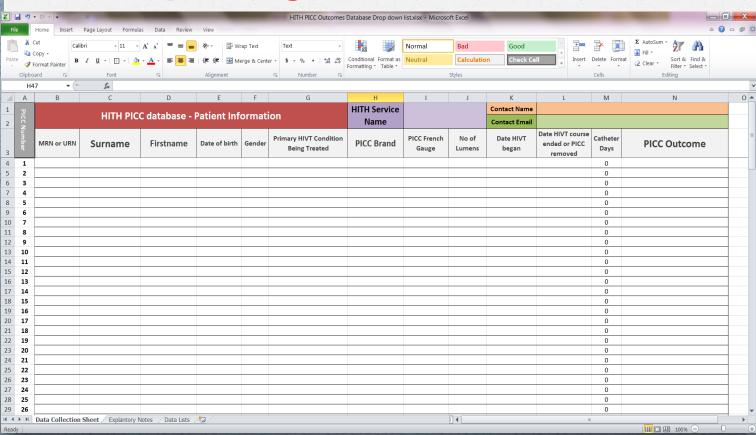
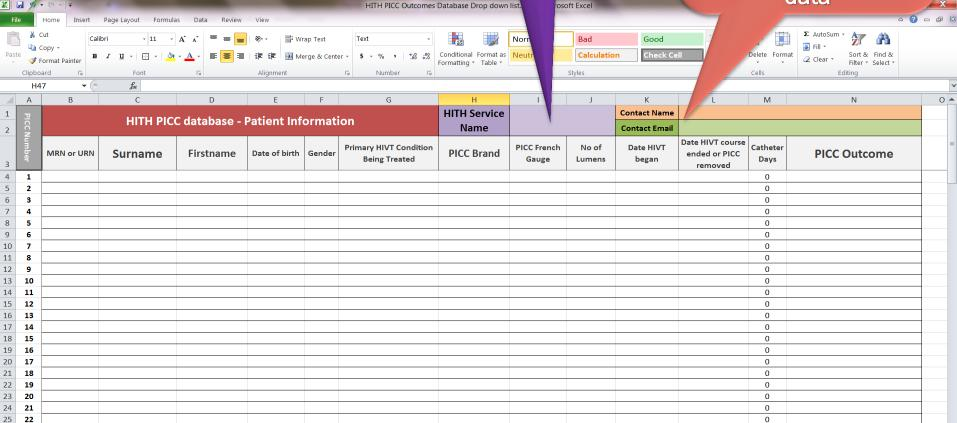
## Completing the PICC database



Save a copy of the database on your local computer or network drive

Insert the name of your HITH service here

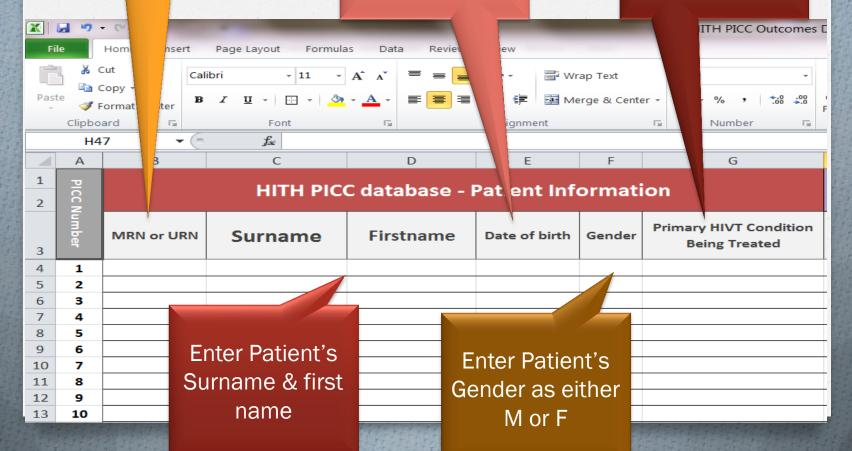
Enter the contact
details of the person
responsible for
collecting data here,
in case there are
queries about the
data





Enter Patient's date of birth in this format 30/06/2012 or dd/mm/yyyy

Enter the condition being treated by home IV therapy



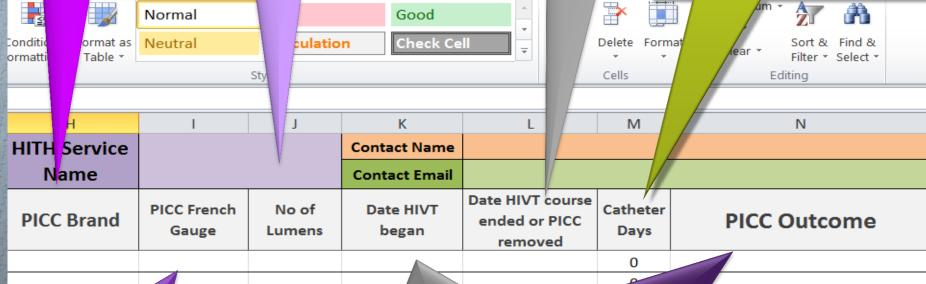


Enter number of lumens e.g.
Single lumen
Double lumen

Enter date HIVT ended with this PICC, or date PICC removed or last noted as functioning in situ.

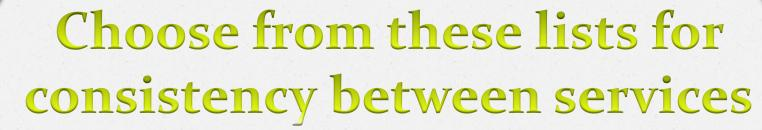
Catheter days are automatically calculated.

Check to see that this is not negative or too excessive to ensure dates have been entered correctly

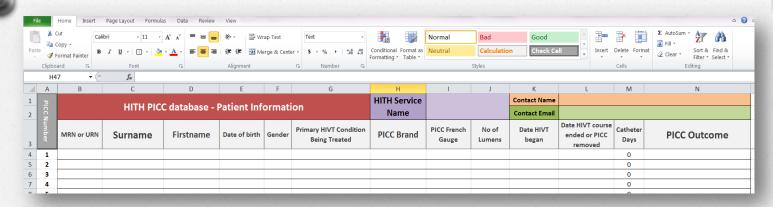


Enter gauge of PICC line e.g. 3fr, 4fr, 5fr

Enter date home IV therapy began or the PICC was inserted (if subsequent PICC used) in this date format dd/mm/yyyy What happened to the PICC, did the patient successfully end treatment, was there a complication, were they transferred, readmitted or did they die with the PICC functioning?



PICC Brand	Gauge	Lumens	Ultrasound Assisted	Reason Removed
Arrow	3fr	Single	Yes	Accidental Removal
Cook	4fr	Double	No	Blockage
Groshong	5fr	Triple	Unknown	Damage
PowerPICC	Unknown	Unknown		Definite Infection
Midline				Lost to follow-up
Other not listed				No Longer Required
Non-valved				Patient Deceased
Unknown				Phlebitis
				Suspected Infection
				Thrombosis
				Transferred with PICC in
				Other
				Unknown



- Save your data on a network drive, or have two copies to ensure that all your hard work is not lost.
- Follow-up any missing data to ensure dataset is as complete as possible. Try not to have "Unknown" in any fields
- Send to <u>research@hithsociety.org.au</u> every 3 months in the first week of April, July, October, January
- O The better the data we get, the better the answers we find